



Country Presentation FMD – Prevention and Preparedness

JAPAN

Kazuki MORIOKA, DVM, Ph.D.

Deputy group leader

Exotic disease research group

NARO National Institute of Animal Health

FMD outbreaks in Japan

Recent outbreaks in 2000 and 2010

Year	A fected area	A ffected species	Culled an im als	Causative strain
2000	M iyazaki Hokkaido	C a ttle	7 4 0	0 / JP N / 2 0 0 0 M E-S A Pan A s ia
2010	M iyazaki	Catle Pigs	297,808	0 /JPN /2 0 10 SEA M ya-98



Japan is free from FMD without vaccination since 2011

FMD Prevention activities

Border control and Quarantine measure

- (1) Border inspection and quarantine operations for live animals / meat / animal products
- Health certificate issued by competent authorities of exporting countries are needed.
- Import of relevant commodities from FMD infected countries/zones is prohibited.
- Live animals are quarantined for 15 days in animal quarantine premises after arrival.
- (2) Enhanced border inspection for passengers/travelers
 - Results of monitoring of accompanied meat products ASFVs were isolated from 4 meat product. ASFV genome were detected from 104 cases (\sim Mar. 2022)
 - Detector dogs were put in place at international airports/seaports/post offices









Regulations and Laws

Guideline of compliance rules for animal husbandry:

disinfection, observation, early notification, suspension of shipment (penalty \$2,000 or less)

Act on Domestic Animal Infectious Diseases Control:

for preventing the outbreak and spread of livestock infectious diseases (penalty \$20,000 or less (\$50,000 or less for corporations) or imprisonment of 3 years or less)

Specific Domestic Animal Infectious Disease Quarantine Guidelines for FMD

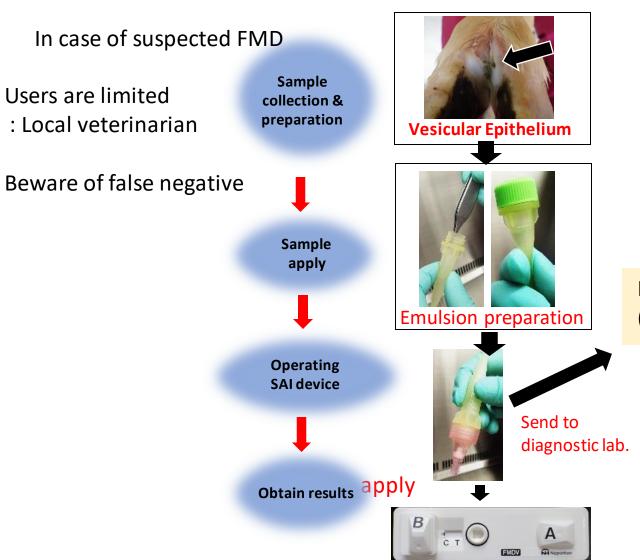
FMD basic measure

- Early warning system
 (immediate reporting from farmer or clinical vets to prefectural government)
- 2. On-site farm inspection by prefectural vets (clinical examination / pen-side antigen detection kit)
- 3. Definitive diagnosis (by National Institute of Animal Health (NIAH))

Periodic training


- Lecture for local clinical vets
- Lecture & Training for prefectural vets

Development highly sensitive on-site antigen detection kit





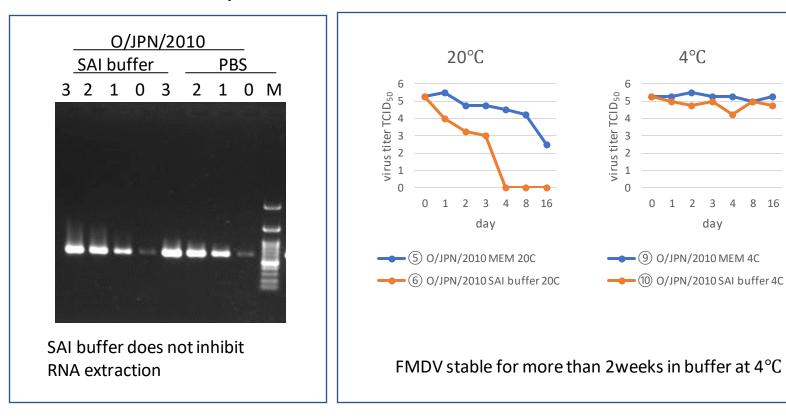
Remained sample can be used for laboratory diagnosis. (genome detection, sequencing and virus isolation)



Vesicular epithelium emulsion prepared by immunochromatography buffer

Useful for RNA extraction, genome detection & sequencing.

FMDV is stable for 3days at 20°C, and more than 2weeks at 4°C



Stable for 4°C and useful for laboratory definitive diagnosis

Contribution of pen-side kit

Concise report is important to control FMD in Asia





✓ Different style of breeding



✓ vast

✓ Limited numbers of vets!

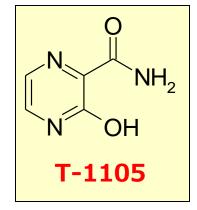




- ✓ Infrastructure problem (outage, traffic)
- ✓ Maintenance of apparatus


Antiviral agent T-1105

2-pyrazinecarboxamide derivatives



- Developed by Japanese private company
- Inhibit RNA dependent RNA polymerase
- unaffected by antigenicity diversities
- It can be applied by intraoral administration mixed with feed

- *Antiviral agent for 10,000 pigs is stock at the animal quarantine station.
- *When FMD outbreak happened on a large pig farm, the administration of the material will be discussed.

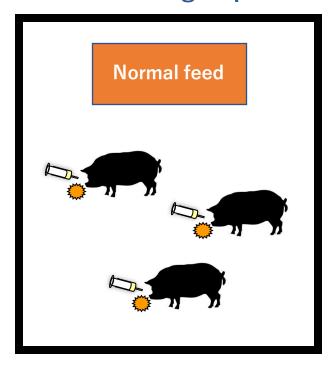


Experimental infection to evaluate antiviral effect in pig

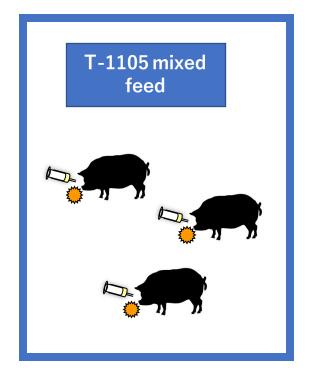
Virus inoculation
(10^{5.5} TCID₅₀ of O/HKN/2015)

Porcinophillic strain
Antigenically distinct from all vaccine strain

Control group

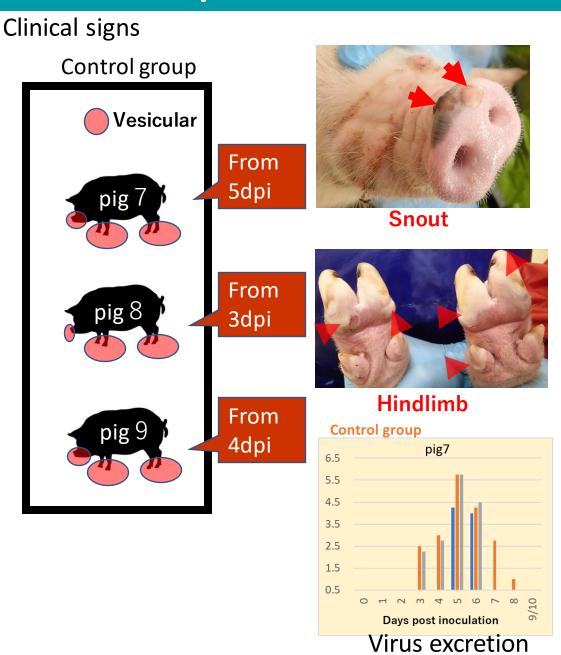


T-1105 administration group






* T-1105 200 mg/kg *2/day * From 1 hour before virus inoculation to 6 dpi.



Clinical signs

T-1105 administered group

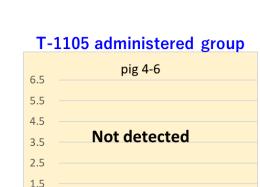








Hindlimb (9 dpi)



Virus excretion

Days post inoculation

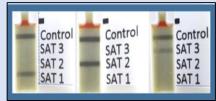
★T-1105 administered pigs showed no clinical sign

★T-1105 suppressed viremia and virus excretion

Future research and challenges

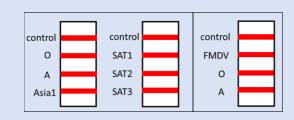
✓ Serotyping kits for each pool





✓ Also developed colloidal gold based immunochromatography kit

More rapid, easy and inexpensive! FMD



On site rapid and precise FMD detection and serotyping will facilitate more sampling and sample submitting

Hope that T1105 could be an effective FMD-controlling tool together with vaccine.

- ✓ Vaccine to live and Antiviral agent to live are ideal, but T1105 should have gone through the pharmaceutical procedure.
- ✓ Unfortunately, T1105 can not be applied to cattle.

Therefore

→ Searching new antiviral agent from plant extracts and natural compounds that are safe and effective in all animal species.



Thank You for your attention!