# Thoughts on control and eradication of FMD

Technical/Scientific topics
proposed by OIE/China national FMD
reference laboratory

2022.3.18





**Director General: Prof. Haixue Zheng** 

Harbin

**✓** Found in 1957

✓ Nation-wide top academic research Institute

- ✓ 3 OIE Reference Labs
- ✓ The largest platform of high-level laboratory facilities for animal biosafety in China



#### **OIE/China National Reference Laboratory for FMD**

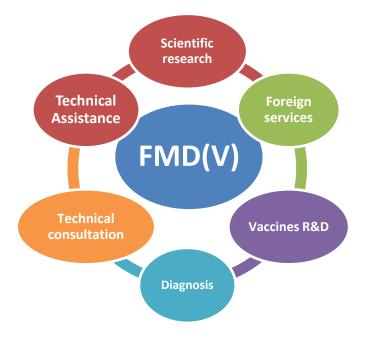
- ✓ Found in 1958 (FMD research group);
- ✓ 2002, Designated as National FMD Reference Laboratory (NFMDRL) by MOA, China
- ✓ 2011, Designated as OIE FMD Reference Laboratory
- ✓ Center of FMD diagnosis, fundamental research, translational research and consulting service in China



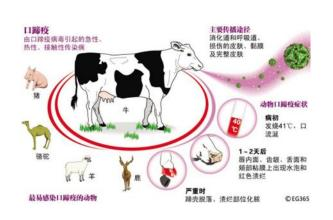
**Director: Prof. Xiangtao Liu** 

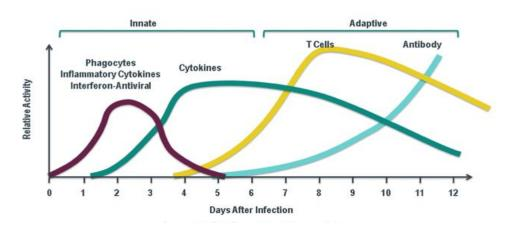






# Proposal 1: Strengthen cooperation on fundamental research





Transmission of FMD(v)

Response to infection or vaccination

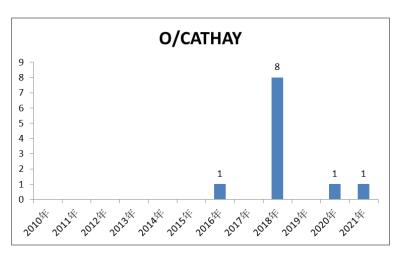
#### Such as:

- 1. Epidemiological patterns and evolution
- 2. Molecular basis for phenotypic variation
- 3. Asymptomatic/persistent infection and possible transmission by carrier
- 4. Adaptive immune response
- 5. Molecular mechanism for immune evasion
- 6. FMD in pigs

Dr. Haixue Zheng zhenghaixue@caas.cn

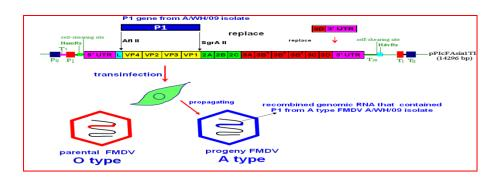
Dr. Zixiang Zhu zhuzixiang@caas.cn

### For example, FMDV O/CATHAY strain



- ✓ Circulating and spreading in Southeast Asia-China for a long time
- ✓ It is not well matched by commercial vaccine strains
- ✓ What are these causes?
- ✓ Could we
- share samples/strains,
- share genomic sequences,
- share the information of vaccine matching test
- Joint research
- •

### Proposal 2: Development of novel vaccines



Reverse genetic techniques on FMD vaccines

Prof. Zheng Haixue, zhenghaixue@caas.cn



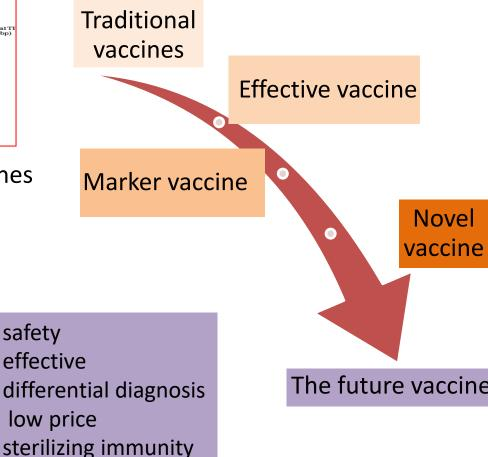
VLPs/ subunit vaccines

Prof. Guo Huichen, guohuichen@caas.cn





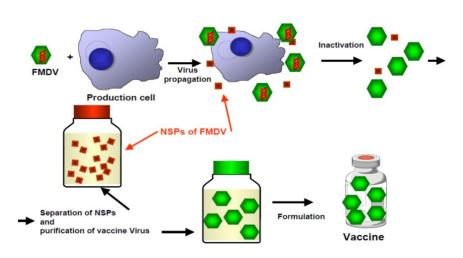
mucosal immune Prof. Pan Li, panli@caas.cn



#### For example, marker vaccine (3A/3B deleted)

- simplify processing during vaccine production;
- unnecessary to remove NSPs from the vaccine antigens;
- decrease production cost;
- allow for easy differentiation of vaccinated from infected animals
- 3A or 3B Mab based blocking ELISA developed by LVRI, it is companion serological test of Marker vaccine

#### Production of purified FMD vaccines







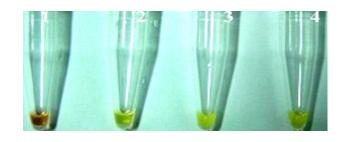


## Proposal 3: Rapid diagnostic and quarantine technologies

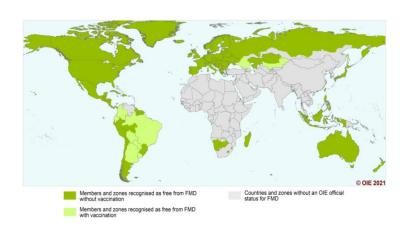
- Fast and real-time diagnosis STRIP
- Monitoring the FMDV in healthy animals, especially in animals in the long-distance movement
- Novel ELISA for detecting low-level of NSP antigen in traditional vaccines
- Standardize the detection methods in SEACFMD member countries







### Proposal 4: FMD free zone with/without vaccination





- ✓ Most FMD-free countries/zones are from Europe and Americas
- ✓ China has established three FMD-free zones with vaccination
- ✓ Pushing the recognition of FMD-free zones by SEACFMD
- ✓ Regional promotion campaign of joint prevention and control of animal diseases (ASF, LSD...)

